





# Completing your Annual Security Report

Advising DISB of our
Annual Security Report

Annual Security Report

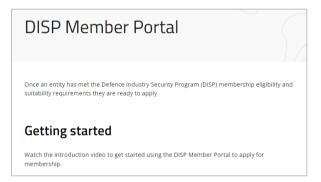
Access and navigate the Members Portal and complete the Annual Security Report

# Step One

Navigate to the DISP Member Portal Page.

<u>DISP Member Portal | Business & Industry |</u>

Defence



#### Step Two

Scroll to and click 'Continue with Digital Identity'.

# Sign-in with Digital Identity To start an application the entity's nominated Security Officer (SO) will need a Digital Identity linked to a business using Relationship Authorisation Manager (RAM) in order to sign-in and access the DISP Member Portal.



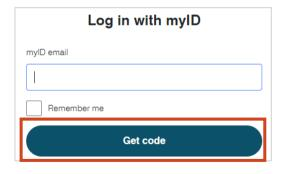
# Step Three

Click 'Select MyID' and follow prompts to sign in to access DISP Member Portal.



# Step Four

Enter myID email and click 'Get code'. Enter code into myID app when prompted.



# Step Five

Navigate to the banner and click 'Member Management.

Profile Application Member Management Help & Resources	
Member Manageme	ent







### **Completing your Annual Security Report**

# Step Six

# Click the 'Complete the Annual Security Report (ASR)' panel.



#### Complete the Annual Security Report (ASR)

This form must be completed annually through this portal within ten business days of the original membership grant date.

# Step Seven

#### Read the 'Info & Instructions' page.

#### Info & Instructions

The Defence Industry Security Program (DISP) Annual Security Report (ASR) is a Executive (Board equivalent), that an entity is continuing to meet the DISP eligibil

The ASR is an important part of the DISP assurance framework and supports Def and must be completed annually through this portal and submitted by the CSO.

The ASR is the instrument to inform DISP that your entity is up to date in their

#### Responsibility

The CSO is accountable for the security practices of an entity.

# Step Eight

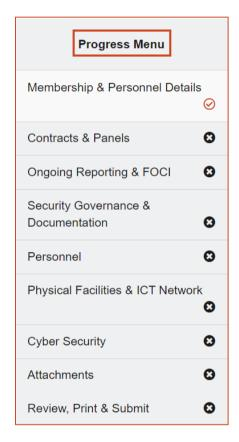
# *Click* **'START'** to begin the Annual Security Report Application.

Number	Annual Security Report	Status	Date Due
234567	RATM ASR 2024	In Progress	10/03/24
	RATM ASR 2023	Overdue	10/03/23
	RATM ASR 2024	Not Available	10/10/24
	RATM ASR 2024	Available	10/08/24

+ START

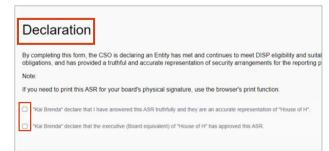
# Step Nine

Populate the fields as instructed on each page of the 'Progress Menu'.



# Step Ten

Select the tick boxes as instructed on 'Declaration' page.



## **OFFICIAL**







## **Completing your Annual Security Report**

# Step Eleven

Click 'SUBMIT'.



### **Help and Support**

For further support please email <u>DISP.info@defence.gov.au</u>

Please don't hesitate to share your feedback on these instructions upon completion of testing.

NOTE: Information available is subject to change as the DMS matures.